

# Optimum 3 international



As individual as you

### optimum index

total flexibility	page 03
a choice of finishes	page 04
optimum modular order form	page 05
audio visual 1100mm	page 06
audio visual 900mm	page 08
audio visual corner	page 10
prelude standard & slimline	page 12
premier standard & excel	page 15
prestige	page 18
designer	page 21
loudspeaker	page 24
modular spares	page 26

designed to impress QUALITY YOU DESERVE

# total flexibilitu

### optimum modular

Optimum - stylish, versatile and, above all, totally flexible. The Optimum Range is designed to complement today's audio visual components and provide them with a stand which will look good in any home. The wide choice of models means that whatever combination of sound, cinema, satellite and screen components there are, they will look good together.

All Optimum modular units comprise 4, 6, 8 or 10mm toughened polished safety glass to British Standard BS6206A. They arrive flat packed and are quickly and securely assembled using quality fittings.

With seven finishes and eleven rod heights available plus the choice of clear or smoked glass it is a truly versatile range.



#### **Product codes**

Throughout this brochure, you will find product codes. Generally speaking, codes ending 'SL' denote a slimmer depth unit and the number in the second part of the code shows the number of shelves. Remember, you can always vary rod sizes and shelf numbers to create a truly bespoke item. Your dealer will help you to specify a non standard product or contact Optimum Customer Service.

#### Cable Management Holes

The rear of each shelf in the Optimum Modular Range, with the exception of the Designer range, incorporates a cable management system - a circular hole capable of accommodating several cables of all sizes and standard electric mains' plugs - for neat, tidy wiring. A Cable Sock in black nylon tubing, 1.2 metres long is available to hide those ugly wires and plugs.















Available in black 1.2 metre lengths

### a choice of finishes

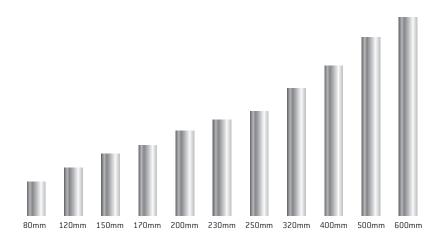
#### a choice of rod finishes

A comprehensive range of colours and finishes are available

for all the Optimum models:

- satin gold
- cherry solid wood
- polished chrome
- satin black
- stainless steel
- polished gold
- light ash solid wood





#### optimum flexibility

Remember the line diagrams shown on the individual product pages are standard product formats, but the beauty of the Optimum Range is its total flexibility - feel free to vary the shelf heights at no extra cost for a storage unit which fits the components exactly, or add another shelf later for an additional or new size component.

#### please note

Not all of the rod sizes are available in all of the finishes. Please use the table opposite to check what is available.

		Support Rod Finishes						
		Satin Gold						
	80mm	√	√	✓ ✓	✓	✓	<b>√</b>	<b>√</b>
	120mm	1	✓	1	✓	1	1	✓
	150mm	1	1	1	1	1	1	✓
Size	170mm	1	1	1	✓	1	✓	✓
	200mm	æ	<b>3</b> C	1	æ	✓	æ	sc
ort	230mm	1	1	1	✓	1	1	✓
Supp	250mm	×	<b>x</b>	1	<b>SC</b>	1	æ	se
	320mm	æ	1	1	sc	1	<b>SC</b>	sc
	400mm	1	1	1	✓	1	✓	✓
	500mm	1	1	1	1	1	✓	1
	600mm	1	1	1	1	1	1	1

### optimum modular order form

Date Of Order:		Store:
Customer Name:		
Customer Address:		
		Postcode:
Email:		
Telephone:		Mobile:
Item Required:		
AV1100	AV900	AV CORNER PRELUDE
PREMIER	PRESTIGE	DESIGNER LOUDSPEAKER
î		Product Code:
		Number Of Shelves:
	mm	Glass Colour: Clear Smoked
		Glass Depth:
1	mm	Standard Slimline Excel
	mm	Glass Thickness:
	1	4mm 6mm 8mm 10mm
	mm	Rod Finish:
		Satin Gold Cherry Wood
	mm	Polished Chrome Satin Black
		Stainless Steel Polished Gold
Shelf Height —	mm	Light Ash Wood
	80mm or 120mm	Castors: Yes No
Overall Stand Height	: mm	Black Cable Sock: Yes No
Please fill in the required rod meas	surements and the overall height	Additional Information:
n the boxes shown above. D	on't forget to add in the glass	
recommended base rod heigh	rom the bottom and work up. The t is 80mm on all ranges except	
Premier & Premier Fycel where i	it is a 120mm coned rod	

# audio visual 1100mm



### The Audio Visual 1100mm Range



The Audio Visual 1100mm Slimline and Standard range are simple and elegant. With the choice of seven finishes, eleven different heights and 10mm clear or smoked glass, a tailor made home for all your audio visual components can be created. It complements the latest plasma and LCD televisions and brings all components into one stylish digital entertainment system. The slimline version is superb for today's slim finished units, whereas the standard unit is perfect for deeper audio visual components.

AV500SLB - Polished chrome rods shown here with slimline smoked 10mm glass.

### audio visual 1100mm specifications

#### 1100mm wide units

#### Features:

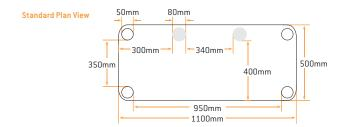
- 400mm or 500mm deep shelves
- Available in clear and smoked glass
- 10mm toughened safety glass BS6206A
- Cable management system
- Optional castors
- Suitable for hi-fi, plasma and LCD televisions

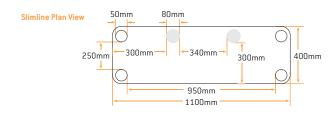
#### Product options and codes:

Smoked Glass: AV200B	Clear Glass: AV200
AV300B	AV300
AV400B	AV400
AV500B	AV500

Please Note: For Slimline glass add 'SL' to the end of the part code, but before the 'B' for smoked glass i.e. AV4000SLB

Castors are not recommended on AV400/SL and AV500/SL stands and above.









AV200SL - Stainless rods shown here with slimline clear 10mm glass.





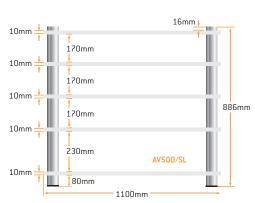
**AV300B** - Polished chrome rods shown here with standard smoked 10mm glass.





**AV400** - Polished chrome rods shown here with standard clear 10mm glass.





**AV500SLB** - Polished chrome rods shown here with slimline smoked 10mm glass.



### The Audio Visual 900mm Range



Less is more - the Audio Visual 900mm Slimline range is simple and elegant. With the choice of seven finishes, eleven different heights and clear or smoked glass, a tailor made home for all your audio visual components can be created. It complements the latest plasma and LCD televisions and brings all components into one stylish digital entertainment system. The slimline version is superb for today's slim finished units.

AV30SL - Stainless steel rods shown here with slimline 10mm clear glass.

### audio visual 900mm specifications

#### 900mm wide units

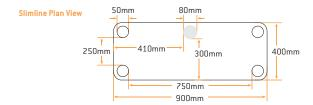
#### Features:

- 400mm deep shelves
- Available in clear and smoked glass
- 10mm toughened safety glass BS6206A
- Cable management system
- Optional castors
- Suitable for hi-fi, plasma and LCD televisions

#### Product options and codes:

Smoked Glass: AV20SLB	Clear Glass: AV20SL
AV30SLB	AV30SL
AV40SLB	AV40SL
AV50SLB	AV50SL

Please Note: Castors are not recommended on AV40SL and AV50SL stands and above.

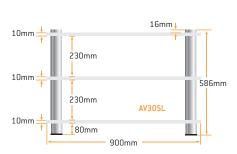






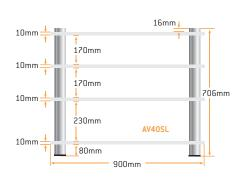
AV20SL - Polished gold rods shown here with slimline clear 10mm glass.





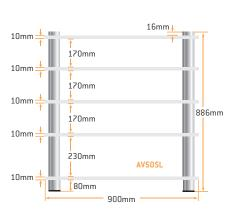
AV30SLB - Stainless rods shown here with slimline smoked 10mm glass.





AV40SL - Stainless steel rods shown here with slimline clear 10mm glass.





AV50SLB - Stainless steel rods shown here with slimline smoked 10mm glass.

## audio visual corner



### The Audio Visual Corner Range



This range can easily accommodate standard format televisions up to 36 inches, plus rear projection, plasma and LCD models up to 60 inches. Using 10mm toughened safety glass, tested to withstand a maximum weight in excess of 500 kilos, and with a front to back measurement of 630mm there is plenty of room for today's very large audio visual equipment.

AV2 - Polished chrome rods shown here with corner clear 10mm glass.

### audio visual corner specifications

#### 1100mm wide units

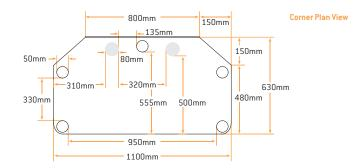
#### Features:

- 630mm deep shelves
- Available in clear and smoked glass
- 10mm toughened safety glass BS6206A
- Cable management system
- Cut off rear corners
- Suitable for large hi-fi, plasma and LCD televisions

#### Product options and codes:

Smoked Glass: AV2B	Clear Glass: AV2
AV3E	AV3
AV4E	AV4

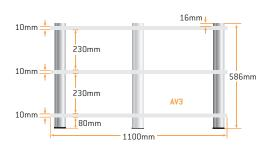
Please Note: Castors are not recommended on AV Corner stands.







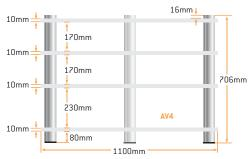




AV2B - Polished chrome rods shown here with corner smoked 10mm glass.

AV3 - Polished chrome rods shown here with corner clear 10mm glass.





AV4B - Polished chrome rods shown here with corner smoked 10mm glass.



Each Optimum Modular Stand is available in seven different finishes.



### The Prelude Standard & Slimline Range



Prelude is a very attractive four legged support stand with the extra depth of 520mm or the slimline depth of 400mm in 6mm or 10mm toughened safety glass. Prelude can easily take the deepest of today's audio visual components. Complete with cable management system and optional floor studs, Prelude offers total flexibility.

The **OPT3000/SL** and **OPT4000/SL** are ideal for housing components when using wall mounted plasma and LCD televisions.

**OPT3000** - Satin black rods shown here with standard clear 10mm glass.

### prelude specifications

#### 610mm wide units

#### Features:

- 400mm or 520mm deep shelves
- Available in clear and smoked glass
- 6mm or 10mm toughened safety glass BS6206A
- Cable management system
- Optional castors Please contact Optimum for details
- Suitable for hi-fi, plasma and LCD televisions

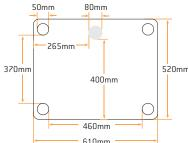
#### Product options and codes:

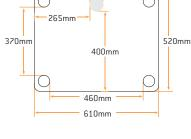
Smoked Glass: OPT2000B	Clear Glass: OPT2000
OPT3000B	0PT3000
OPT4000B	0PT4000
OPT5000B	0PT5000
OPT5500B	OPT5500
OPT6000B	OPT6000
OPT7000B	0PT7000
OPT8000B	0PT8000

Please Note: For Slimline glass add 'SL' to the end of the part code, but before the 'B' for smoked glass i.e. OPT4000SLB

Slimline Plan View

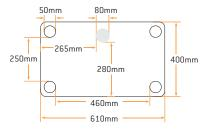






16mm





610mm

16mm

454mm

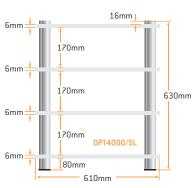


170mm 278mm 180mm 610mm Using 10mm glass gives an overall height of 286mm. Using 10mm glass gives an overall height of 466mm.

OPT2000SL - Stainless steel rods shown here with slimline clear 6mm glass.

OPT3000B - Satin black rods shown here with standard smoked 6mm glass.







Using 10mm glass gives an overall height of 826mm.

OPT4000SLB - Polished chrome rods shown here with slimline smoked 6mm glass.

Using 10mm glass gives an overall height of 646mm.

OPT5000 - Stainless steel rods shown here with standard clear 6mm glass.

# prelude specifications



Using 10mm glass gives an overall height of 846mm.

OPT5500SL - Stainless steel rods shown here with slimline clear 6mm glass.



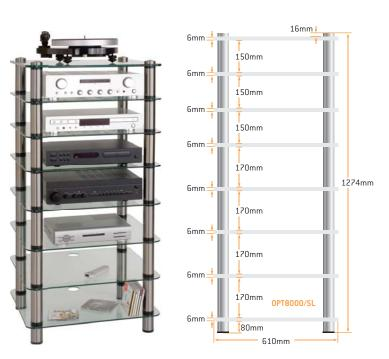
Using 10mm glass gives an overall height of 966mm.

**OPT6000B** - Polished gold rods shown here with standard smoked 6mm glass.



Using 10mm glass gives an overall height of 1146mm.

**OPT7000SLB** - Polished chrome rods shown here with slimline smoked 6mm glass.



Using 10mm glass gives an overall height of 1306mm.

**OPT8000** - Polished chrome rods shown here with standard clear 6mm glass.



### The Premier & Premier Excel Range

Distinctive, compact, original. The contoured shelves of this three pillar system look stunning with smaller components and medium sized LCD televisions. Equally at home as a wall or corner piece, its soft lines complement both sound and vision components and is ideal to partner a wall mounted plasma screen. The range comes with coned feet as standard but is available with flat feet as an option. The Premier Excel is ideal for today's deeper components.



OPT610 - Stainless steel rods shown here with standard clear 8mm glass and coned feet.

OPT440XLB - Cherry wood rods shown here with excel clear 8mm glass and coned feet.



### premier specifications

#### 610mm wide units

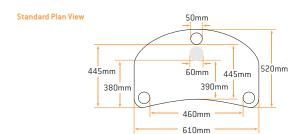
#### Features:

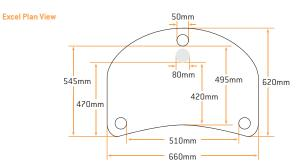
- 520mm or 600mm deep shelves
- Available in clear and smoked glass
- 8mm toughened safety glass BS6206A
- Cable management system
- · Optional castors with flat feet only
- Suitable for hi-fi, plasma and LCD televisions

#### Product options and codes:

Clear Glass: OPT340	Smoked Glass:	OPT340B
0PT440		OPT440B
0PT490		OPT490B
OPT610		OPT610B
OPT660		OPT660B
OPT1020		OPT1020B
OPT1190		OPT1190B
0PT1360		OPT1360B


Please Note: For Premier Excel glass add 'XL' to the end of the part code, but before the 'B' for smoked glass i.e. OPT610XLB





16mm

608mm

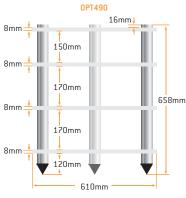


**OPT340** - Polished chrome shown here with standard clear 8mm glass.



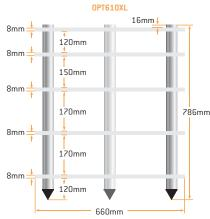
**OPT440XLB** - Satin black rods shown here with excel smoked 8mm glass.





**OPT490B** - Polished chrome rods shown here with standard smoked 8mm glass.



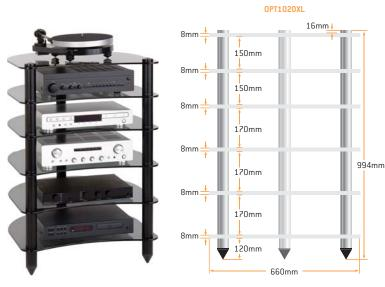


**OPT610XL** - Cherry wood rods shown here with excel clear 8mm glass.

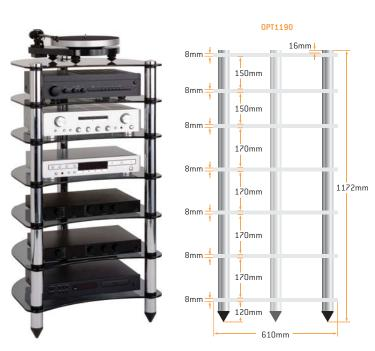
## premier specifications



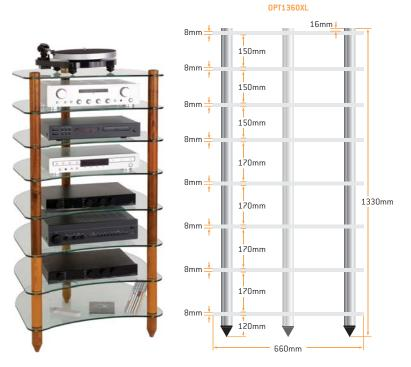
OPT660 - Stainless steel rods shown here with standard clear 8mm glass.



OPT1020XLB - Satin black rods shown here with excel smoked 8mm glass.



OPT1190B - Polished chrome rods shown here with standard smoked 8mm glass.



OPT1360XL - Cherry wood rods shown here with excel clear 8mm glass.

# prestige



### The Prestige Range



Appealing high quality, three legged system at an extremely competitive pricing level. Complete with cable management and supplied with optional floor studs. Ideal for housing components when using an LCD television or wall mounted plasma screen. The rear cut outs make this perfect for either wall or corner use.

The OPT3406 and OPT4906 are ideal for housing components when using wall mounted Plasma and LCD televisions.

OPT6606B - Stainless steel rods shown here with smoked 6mm glass.

### prestige specifications

#### 610mm wide units

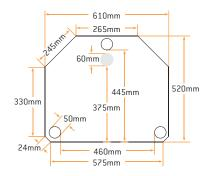
#### Features:

- 520mm deep shelves
- Available in clear and smoked glass
- 6mm toughened safety glass BS6206A
- Cable management system
- Optional castors
- Suitable for hi-fi, plasma and LCD televisions

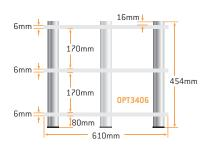
#### Product options and codes:

Clear Glass: 0PT3406	Smoked Glass:	OPT3406B
0PT4906		OPT4906B
OPT6606		OPT6606B
OPT10206		OPT10206B
OPT11906		OPT11906B
OPT13606		OPT13606B

#### Standard Plan View

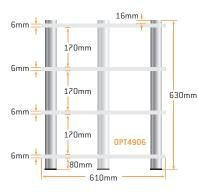






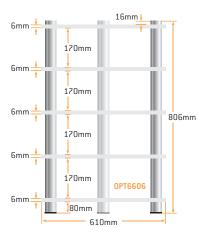
OPT3406 - Polished gold rods shown here with clear 6mm glass.





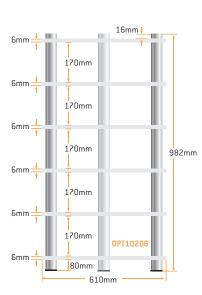
OPT4906B - Polished chrome rods shown here with smoked 6mm glass.





OPT6606 - Polished gold rods shown here with clear 6mm glass.





**OPT10206B** - Polished chrome rods shown here with smoked 6mm glass.

# prestige specifications



**OPT11906** - Polished gold rods shown here with clear 6mm glass.

**OPT13606B** - Polished chrome rods shown here with smoked 6mm glass.





### The Designer Range



Stunning modular support systems attractively designed using 4mm toughened safety glass to accommodate today's state of the art mini hi-fi systems. A storage shelf for CDs or DVDs can be added to personalise the units further. All Designer models can incorporate a matching turntable shelf, supplied with black isolation pads.

Designer - the final piece in your mini masterpiece.

G4 - Polished gold rods shown here with clear 4mm glass.

### designer specifications

#### 450mm wide units

#### Features:

- 305mm deep shelves
- Available in clear and smoked glass
- 4mm toughened safety glass BS6206A
- Optional turntable shelf with isolation mounts
- Optional castors
- Suitable for mini hi-fi systems

The Designer range does not include cable management.

#### Product options and codes:

Smoked Glass: G3E	Clear Glass: G3
G4E	G4
G5E	G5
GGE	G6

Please Note: For a storage shelf add 'P' to the end of the part code, but before the 'B' for smoked glass i.e. G5PB

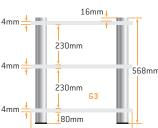
Please Note: For a turntable shelf add 'TT' to the end of the part code, but before the 'B' for smoked glass i.e. G5TTB

Turntable Shelf

Please Note: For both a storage and a turntable shelf add 'PTT' to the end of the part code, but before the 'B' for smoked glass i.e. G5PTTB

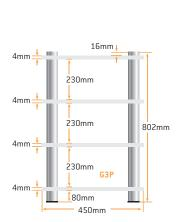






**G3B** - Satin black rods shown here with smoked 4mm glass.





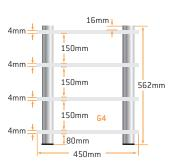
300mm

2mm

G3P - Polished gold rods shown here with clear 4mm glass and a clear 4mm storage shelf.

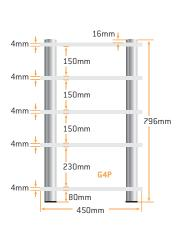
#### Adding a turntable shelf increases the overall height by 6mm.





**G4TT** - Polished gold rods shown here with clear 4mm glass and a 4mm clear turntable shelf.

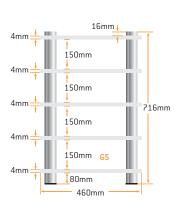




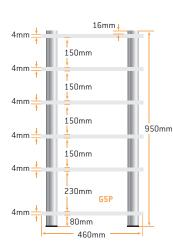
G4PB - Stainless steel rods shown here with smoked 4mm glass and a smoked 4mm storage shelf.

### designer specifications









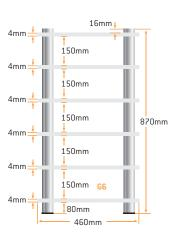
G5 - Polished gold rods shown here with clear 4mm glass.

G5P - Polished gold rods shown here with clear 4mm glass and a clear 4mm storage shelf.

#### Adding a turntable shelf increases the overall height by 6mm.

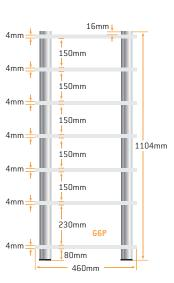
#### The Designer range does not include cable management.





G6B - Stainless steel rods shown here with smoked 4mm glass.





G6P - Polished gold rods shown here with clear 4mm glass and a clear 4mm storage shelf.



### The Loudspeaker Range



Complement your existing Optimum audio visual stand with a pair of these striking designer loudspeaker stands. They come complete with cable management system and are available in all seven rod finishes and three different heights. Toughened safety glass, metal pre-filled sand or real solid wood rods and heavy weight spikes ensure optimum sound performance. Floor discs are included for use with wood or laminate flooring.

OPT50SB - Satin black rod shown here with smoked 6mm glass & OPT40C - Polished chrome rod shown here with smoked 6mm glass.

### loudspeaker specifications

#### loudspeaker stands

#### Features:

- 400mm, 500mm and 600mm heights available
- Available in clear and smoked glass
- 6mm toughened safety glass BS6206A
- Cable management system
- Curved or straight bases
- Suitable for home cinema systems

#### Product options and codes:

Square Clear Glass: OPT40S Square Smoked Glass: OPT40SB

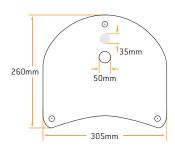
OPT50S OPT50SB

OPT60S OPT60SB

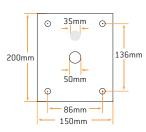
Curved Clear Glass: OPT40C Curved Smoked Glass: OPT40CB

> OPT50C OPT50CB

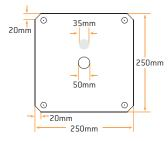
OPT60C ОРТ6ОСВ



**Curved Base Plate Plan** 



**Top Plate Plan** 



Straight Base Plate Plan

**OPT40CB** - Polished chrome rod shown with smoked 6mm glass.



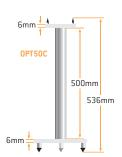
6mm 📥 OPT40S 400mm 436mm



OPT40S - Satin black rod shown with clear 6mm glass.

OPT50C - Polished chrome rod shown with clear 6mm glass.








OPT50SB - Satin black rod shown with smoked 6mm glass.

OPT60C - Cherry wood rod shown with clear 6mm glass.







OPT60SB - Satin black rod shown with smoked 6mm glass.

# <u>modular spares</u>



### Modular Spares

Whether you want to replace a damaged part, be that glass or rods, add a new shelf, or even change all the rod finishes on an existing stand, Optimum can help you.

The problem with some audio visual stands is you can not add a shelf, or even change the existing spacings on the shelves you have. With an Optimum Modular stand you can simply buy a Shelf Module, which includes three, four or five rods of any length from the range and a fitting kit. You can also replace new length rods to raise or lower a shelf to the new height you desire.

For any assistance on any of the above queries please contact the Customer Service Team at Optimum.

OPT490 - A display stand showing both the standard clear and smoked 8mm glass and all the different rod finishes.



#### luxury heavyweight top caps

If you change the finish of your stand don't forget to order the corresponding matching top caps.



#### rod finishes

You can change the finish on your Optimum Modular stand at any time. Finishes available are Satin Gold, Cherry Solid Wood, Polished Chrome, Satin Black, Stainless Steel, Polished Gold and Light Ash Solid Wood.



#### glass finish

All Optimum Modular stands are available in either clear or smoked glass.





### get in touch

Optimum International, Unit 3, Crown Works, Bradford Rd, Sandbeds, West Yorks, BD20 5LN

Tel: 0113 8347440

Email: info@optimuminternational.co.uk